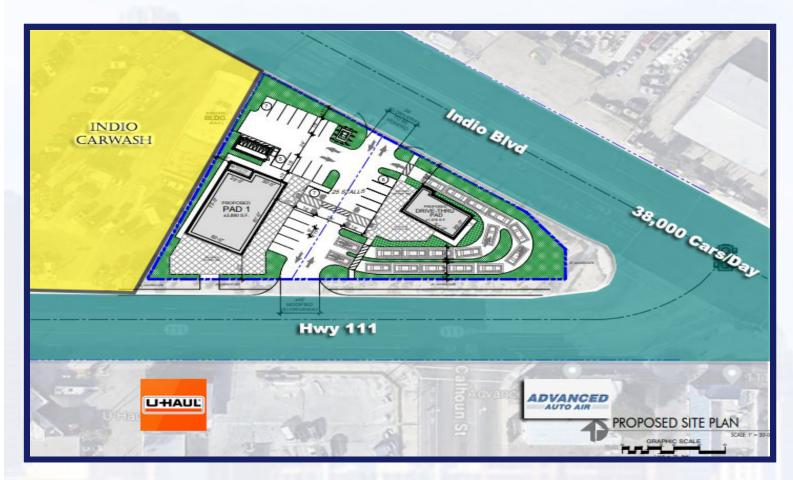
EXECUTIVE SUMMARY





BRANDON BEAUCHEMIN KARL NIEHAUS (949) 981-4604 (310) 880-7900 KarlNiehaus@CREI.biz www.CREI.biz 01450751 - RE License 01338753 - RE License

HIGHLIGHTS:

- 38,333 SF Signalized Corner Lot with over 38k Cars/day
- Potential Double Stacked Drive-thru for 18 Cars
- Drive-thru Pad would be approx. 1,500-2,000 SF
- Additional approx. 4,000 SF Retail Pad Site Available
- Excellent Exposure: Approx. 421 Feet of Frontage
- Rapid Growth 73% Increase in Indio Population since 2000
- 2 Blocks from Thomas Jefferson Middle School

OFFERING SUMMARY: 83500 Hwy 111 in Indio, CA offers tenants the option of either an 18 car double stacked drive-thru pad site of approx. 1,500-2,000 SF or an approx. 4,000 SF retail pad. The property offers excellent visibility with over 421 feet of frontage, on the signalized corner of Hwy 111 & Indio Blvd with over 38k cars/day on the corner. The property has access from both sides, either Hwy 111 or Indio Blvd. Indio, part of the Indio, Cathedral City, Palm Springs metro area has seen a 73% increase in population since 2000 and continues to grow at over 4 times faster the national average.

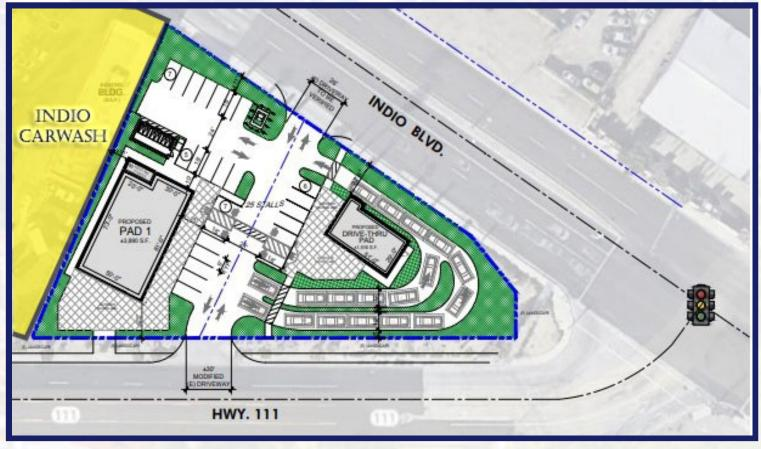
DEMOGRAPHICS: 156,000 Residents within 5 miles with an average income over \$80,000 per year.

FOR LEASE: Contact Brokers to Discuss the Drive-thru Pad or Retail Pad

PROPERTY PICTURES







PROPERTY PICTURES







DEMOGRAPHIC SUMMARY



DEMOGRAPHICS BY 5-MILE RADIUS



\$79,104



30,926



POPULATION

155,097



15,240



HOUSEHOLDS

45,850



BUSSINESSES

4,310

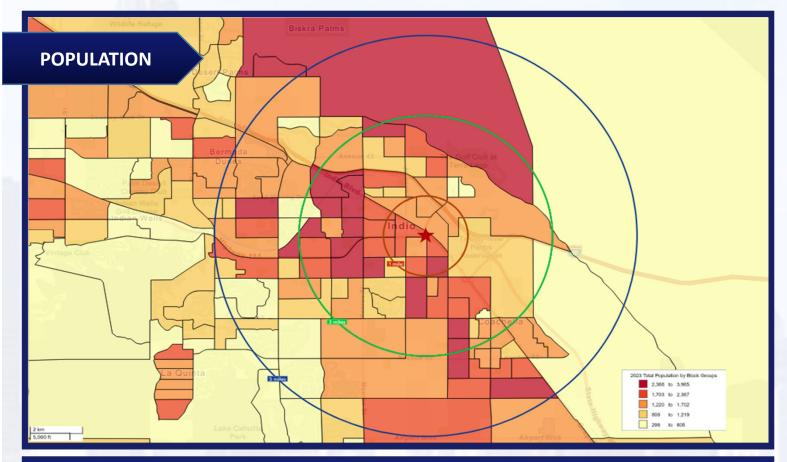
POPULATION	2-MILE	5-MILE	10-MILE
2010 POPULATION	48,780	138,243	215,438
2023 POPULATION	53,725	155,097	235,777
2028 POPULATION PROJECTION	53,858	155,930	236,129
ANNUAL GROWTH 2010-2023	0.8%	0.9%	0.7%
ANNUAL GROWTH 2023-2028	0.1%	0.1%	0%
MEDIAN AGE	33.8	35.7	40.4

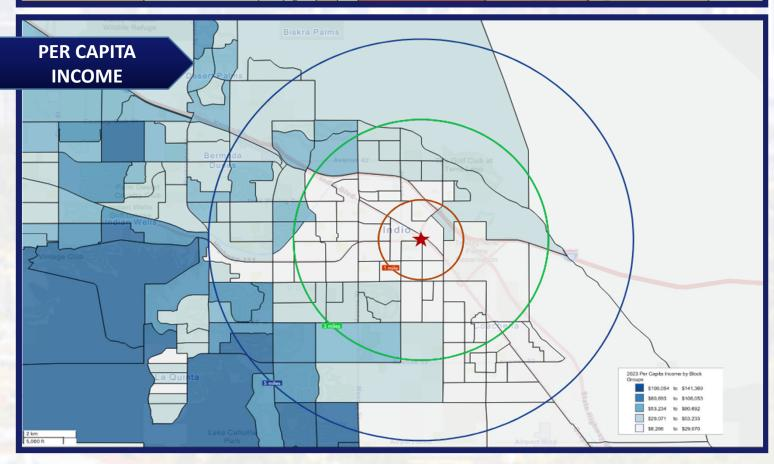
INCOME	2-MILE	5-MILE	10-MILE
AVG HH INCOME	\$64,011	\$79,104	\$93,880
MEDIAN HH INCOME	\$45,662	\$55,059	\$65,096

HOUSEHOLDS	2-MILE	5-MILE	10-MILE
2010 HOUSEHOLDS	13,035	40,397	73,734
2023 HOUSEHOLDS	14,679	45,850	80,822
2028 HOUSEHOLDS	14,763	46,166	80,945

DEMOGRAPHICS

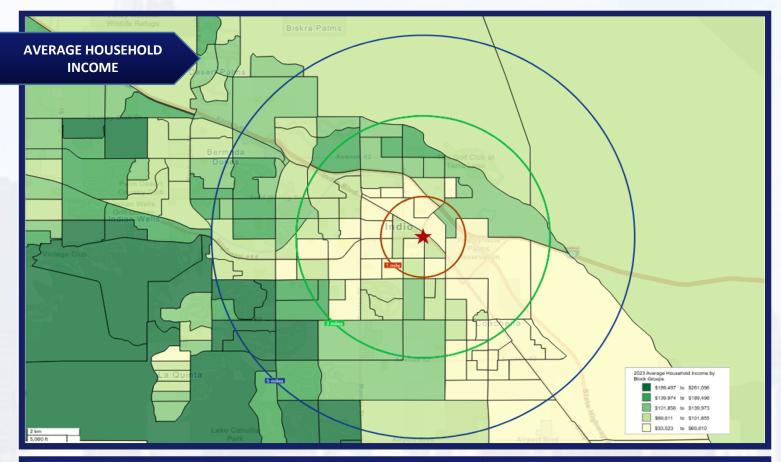






DEMOGRAPHICS







DEMOGRAPHICS



